

Serbia Hate Crime Report 2017

Information contained in this report was compiled as part of ODIHR's 2017 Hate Crime Report.

For more information, including on previous years' reporting, please visit: hatecrime.osce.org/serbia

For more information about ODIHR's Hate Crime Report, visit: hatecrime.osce.org/our-methodology

Summary

Serbia regularly reports data on hate crimes to ODIHR. In 2018, the Office of the Prosecutor General, with the support of the OSCE Mission to Serbia and ODIHR, developed *Guidelines for the prosecution of hate crimes in the Republic of Serbia*. A network of contact persons working on hate crime within the prosecution services was established and, with the OSCE Mission's assistance, the Judicial Academy has developed, integrated and implements a hate crime training plan and programme.

[Hate crime data collection in Serbia](#)

[Support for hate crime victims in Serbia](#)

[Hate crime capacity building in Serbia](#)

[Serbia's hate crime legislation](#)

ODIHR's Key Observation

ODIHR observes that the law enforcement agencies of Serbia have not recorded the bias motivations of hate crimes.

Official Data

Reported police, prosecution and sentencing figures include crimes of incitement to hatred and violation of equality, some of which fall outside of the scope of the OSCE's definition of hate crime.

Year	Hate crimes recorded by police	Prosecuted	Sentenced
2017	5	0	0

Police data by bias motivation

A breakdown of police recorded hate crimes by bias motivation is not available. Eleven hate crimes (as per OSCE definition) shown below were reported as recorded by police.

11

Unspecified

Police data by type of crime

A breakdown of police recorded hate crimes by bias motivation is not available. Eleven hate crimes (as per OSCE definition) shown below were reported as recorded by police.

8

Vandalism

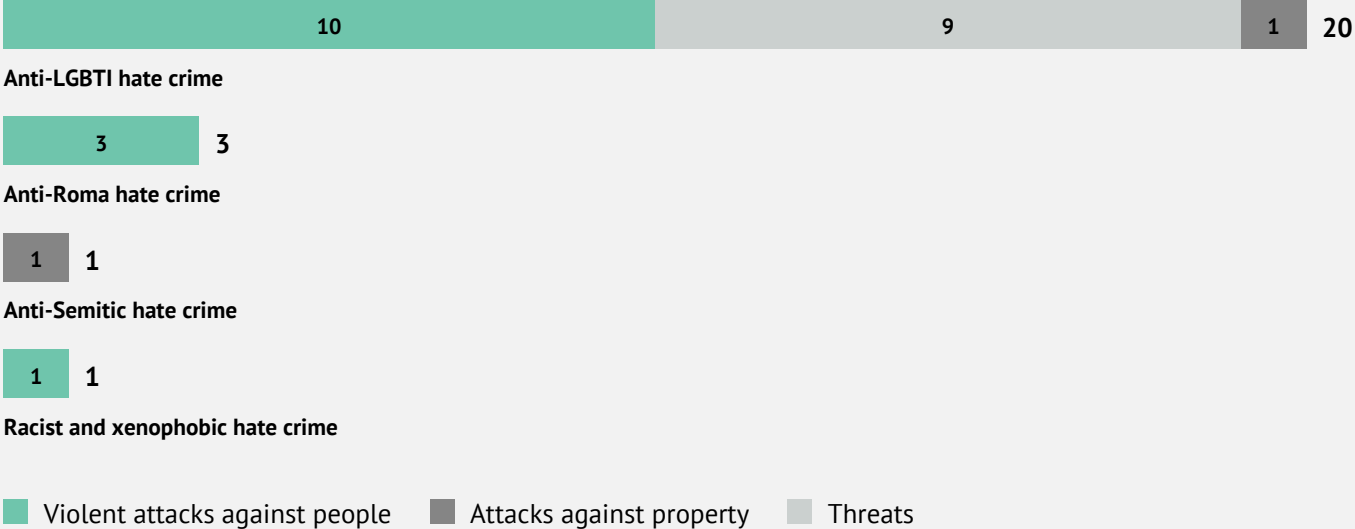
This category includes crime of endangering the safety (Article 138 of the Criminal Code) and incitement to hatred (Article 317 of the Criminal Code), including cases not aggravated by violence.

3

Threats/ threatening behaviour

Incidents reported by civil society

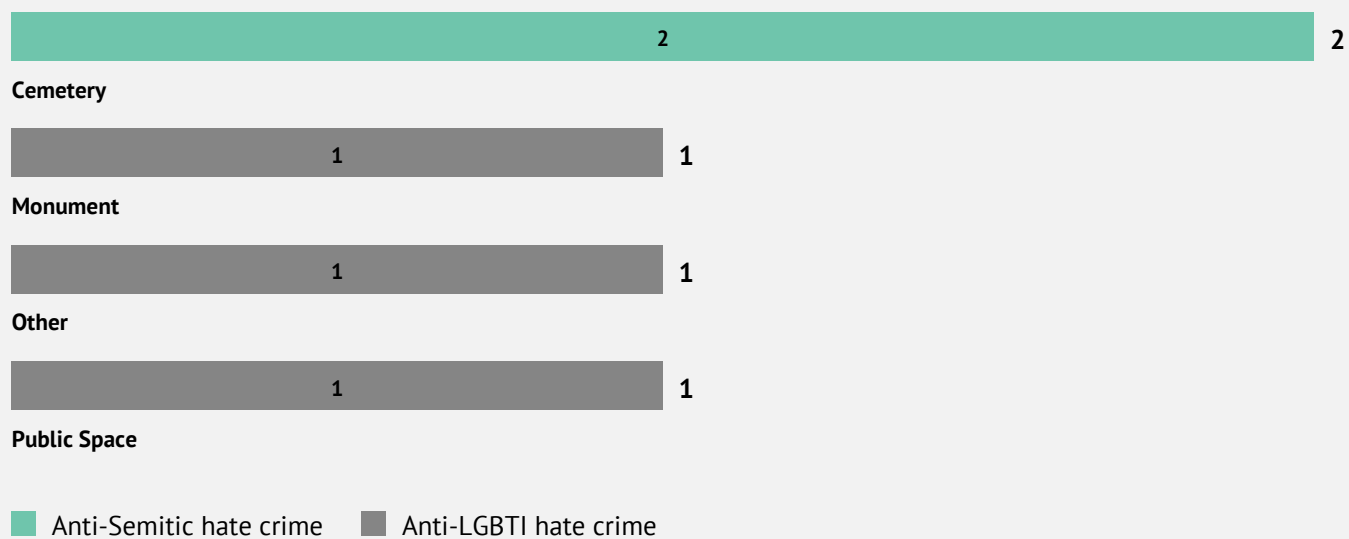
Total 25 incidents



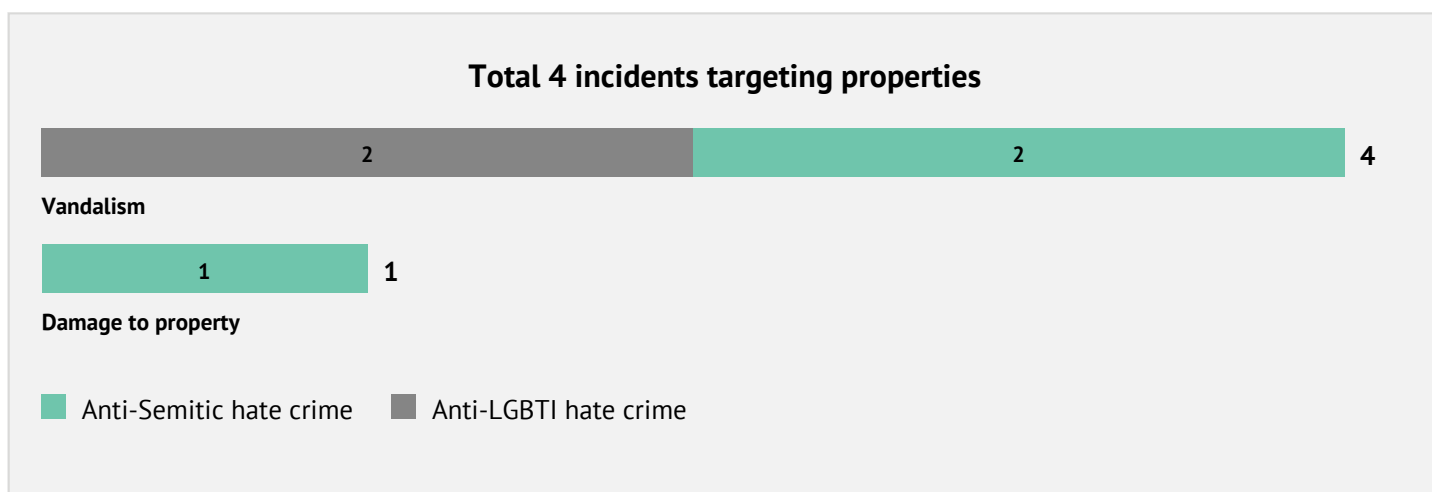
Please note that the total number of incidents may be lower than the sum of incidents presented in the breakdown chart above, as some incidents involve multiple bias motivations.

Targeted properties

Total 4 incidents targeting properties



Type of property attack



[View civil society incidents for Serbia, 2017](#)